## HomePlans northwest

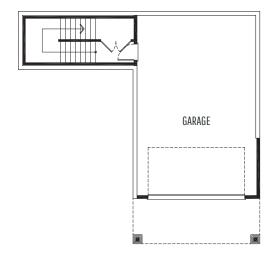


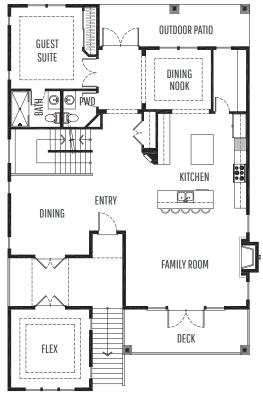
PLAN STYLE	2-Story Sloping
BEDROOMS	4
BATHROOMS	4
LOWER FLOOR	N/A
MAIN FLOOR	1,861 sf.
SECOND FLOOR	2,002 sf.
TOTAL LIVING	3,863 sf.
FRONT/BACK PATIO	158 / 174 sf.
GARAGE	2-Car / 803 sf.
DIMENSIONS	40' Wide x 64' Deep

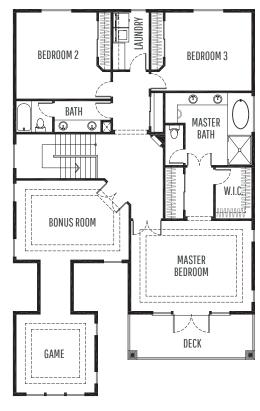
**LOWER LEVEL** 

MAIN LEVEL

**UPPER LEVEL** 









Homenw.com Plans IW.com